RAPIDFENCE

Protecting What Matters



Protecting What Matters

RapidFence products are made to help New Zealand protect what matters most.

Our range of DIY pool and garden fences, gates and fence accessories are designed to make it easy for you to choose, buy and install the right fence for your needs.

Our fences are made of steel to ensure they meet our rigorous standards and can last the distance.





Steel is well known, sought after and preferred because it's strong. Unlike other common fencing materials, such as timber, steel is built and designed to last and outlast the alternatives. You can rely on its strength to keep you, your family and your home safe and secure. RapidFence's pool safe range also offers the additional safety and security of being compliant for use in pool areas.



The strength of steel means it is long-lasting. Be it rain, hail, wind or shine, steel will withstand the harshest conditions of Australia's varied climate, and is less likely to warp or bend under pressure from weight, force or heat. Steel is also more resilient against dents and scratches than aluminium.



Steel is competitively priced and because the Rapid Fence range is so quick and easy to install you can also do it yourself and save on labour costs. Our Installation instructions show you how. Plus, over the longer term, you won't have to spend a lot of time or money on ongoing maintenance costs.

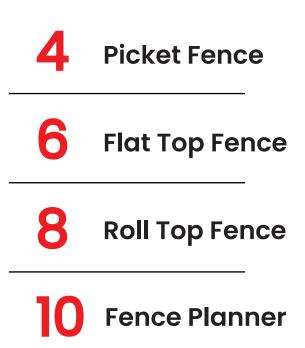


Once you've finished installing your steel fence, you can sit back, relax and enjoy it. Choosing steel for your fencemeans you won't have ongoing fence maintenance costs or headaches. There's no need to treat it, paint it, oil it, protect it from termites, or really even think about it again, except to notice how good it looks!



Steel offers a versatile aesthetic to suit your taste and ensures your home, garden or pool fence looks modern and appealing. Whether you want a fence that makes a bold statement or one that complements and enhances your home's existing features and colours, you're sure to find one to match your style and needs in the Rapid Fence product range.


TABLE OF CONTENTS






Durable and Minimal Design

Give your home and garden façade a sleek and contemporary style with the steel square tube fence range. This range includes fence panels, gates and posts as well as optional toppers for a more traditional look. This range can also be used in a **picket style** (with toppers) or a **flat top style** depending on which way you choose to install it!






Warranty and compliance void if not installed as per installation instructions and certification by the appropriate council or authority in your LGA is not issued.



- Low maintenance
- Easy DIY Installation
- Hinges and latches sold separately, allowing flexibility in gate hardware.
- Colour: Black

Ideal for: Homes, Schools and Childcare Centres



1200mm Range	WxHxD	POOL	Bunnings I/N
2200 x 1200 x 25mm Panel			0424300
900 x 1200 x 25mm Gate			0424310
50 x 1300 x 50mm Flanged Post			0424308
50 x 1800 x 50mm In Ground Post			0424311

BRACKETS & ACCESSORIES	Bunnings I/N
33 x 82 x 23mm Fence Brackets (4 Pack)	0424303

FLAT TOP FENCE

Elevate Style and Security with Ease

A sleek contemporary style to compliment your hom Understated and practical, these flat top fence pane protect what matters most. Made from powder-coat are impact resistant, low maintenance and will withs Zealand's harsh weather conditions. Designed for ea assembly this product is suitable for any level of DIY Hinges and latches sold separately.

ō




Flat Top Fence and gate



Warranty and compliance void if not installed as per installation instructions and certification by the appropriate council or authority in your LGA is not issued.

- Low maintenance
- Easy DIY Installation
- Hinges and latches sold separately, allowing flexibility in gate hardware.
- Colour: Black

Not Pool Compliant: Please note this product is not suitable for pool fencing; refer to RapidFence 1200mm Steel Pool Fence panels and gates for pool safety compliance.




1200mm Range W x H x D	Bunnings I/N
2200 x 1200 x 25mm Fence Panel	0424302
900 x 1200 x 25mm Gate	0424301
50 x 1000 x 50mm Flanged Post	0424308
50 x 1800 x 50mm In Ground Post	0424311
33 x 82 x 23mm Fence Brackets (4 Pack)	0424303



High quality, long lasting

The RapidFence Roll Top Fence System is a high-quality, long-lasting steel fencing solution. The system fits well in both residential and commercial settings.

Our RapidFence Roll Top fencing is easy to install DIY is built to withstand the elements, ensuring long-lasting performance with minimal maintenance. This fencing ensures safety by eliminating sharp edges, making it an ideal choice for areas where safety is paramount, such as schools, playgrounds, and parks. Also perfect from minimal boundary fencing for your property across New Zealand.





Warranty and compliance void if not installed as per installation instructions and certification by the appropriate council or authority in your LGA is not issued.

- Durable steel construction
- Low maintenance
- Easy DIY installation
- Galvanised Steel



Bunnings I/N
0287566
0424307
0287575
0287574

1200mm Range W x H x D	Bunnings I/N
2400mm x 1200mm x 50mm Fence Panel	0287567
960 x 1215mm Gate	0287568
50 x 1350 x 50mm Flanged Post	0287572
50 x 1900mm x 50mm In Ground Post	0287569

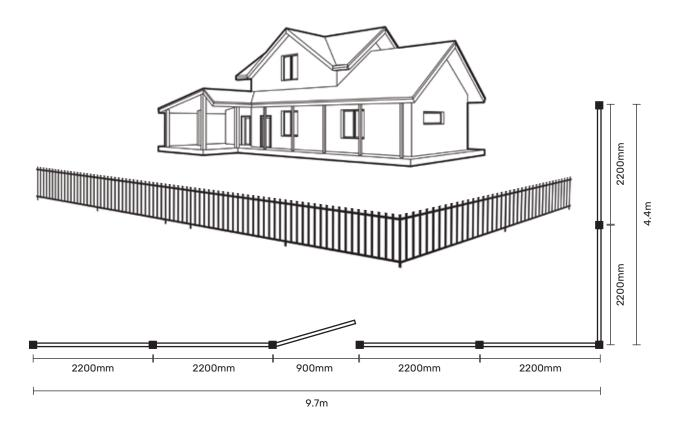
BRACKETS & ACCESSORIES	Bunnings I/N
200 x 55 x 200mm Gate Hinge and Latch Kit	0287577
160 x 20 x 120mm U Clips and Tek Screws	0287578

FENCE PLANNER

Here's the easy way to plan your fencing project. Simply choose your preferred fence style and fence height, then follow the prompts for the calculator to confirm exactly what you need for your fence project. Then simply press Print this Page to save a copy of all the components you'll need for the project to take with you into your local Bunnings.

STEP 1: Choose your range: Square Tube, Flat Top or Roll Top STEP 2: Sketch out your home, perimeter or pool dimensions (see over) STEP 3: Calculate fence components and accessories required

(Example Sketch using 1200mm Square Tube - Picket Fence System)



Installation Instructions

The RapidFence range has been designed with you in mind. All our fences and gates are easy to install yourself. With a little guidance from our experts, you'll have your fence up and looking great in no time


Full details found here; Installation Instructions - RapidFence



STEP 1: Choose your range: Square Tube, Flat Top or Roll Top

STEP 2: Sketch out your home, perimeter or pool dimensions (see over)

STEP 3: Calculate fence components and accessories required



SCAN HERE to plan your fence online

rapidfence.co.nz







rapidfence.co.nz

follow us on social

